Micro-Lock Plus 1.25mm-Pitch **Wire-to-Board Connector System**

molex

Ideal for compact applications, the Micro-Lock Plus Wire-to-Board Connector System provides electrical and mechanical reliability in a high-temperature design that meets automotive and other industry requirements

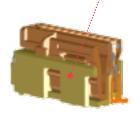
Features and Benefits

Variety of connector colors

Aids assembly via color coding

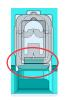
Inner lock for dual-row versions; outer lock for single-row versions

Strengthens lock for more reliable connection



Dual contact terminal design

Offers secure contact and terminal retention



Expanded Terminal and Lance Contact Area

Smallest 1.25mm-pitch connector with positive

Delivers secure mating retention without sacrificing compactness

Wide positive latch that delivers audible click

Provides secure mating retention. Ensures proper mating



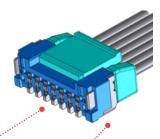
Increased Lance Thickness

2 to 42 circuits, single and dual rows, vertical and horizontal plug configurations

Micro-Lock 1.25mm-Pitch

Wire-to-Board Connector System

Offers design flexibility



Tin-bismuth terminals Prevents whiskering for a clean and uninterrupted

Supports terminal ruggedness and reliability

Robust metal solder tabs

Provides secure PCB retention and strain relief to solder joints

Withstands up to 105°C operating temperature

Meets automotive industry requirements. Withstands harsh environments

Applications

Automotive

Steering wheel, paddle shift, combination switches

Shifters

Head-, rear-, side-mirror lights

Internal connection with other units

Industrial Automation

Consumer

White goods

Gaming machines

Drones

Air conditioners

Laser printers

Vacuum cleaners



Gaming Machines



White Goods



Drones



Steering Wheel Switches



Industrial Automation

Micro-Lock Plus 1.25mm-Pitch Wire-to-Board Connector System



Specifications

REFERENCE INFORMATION

Packaging: Reel (Terminal); Embossed (Header Assembly); Bag (Receptacle Housing); Mates With: Micro-Lock Plus Connectors

Use With: Terminal Used: Designed In: Millimeters

D-110 V--

RoHS: Yes

ELECTRICAL

Voltage (max.): 50V Current (max.): 1.5A

Contact Resistance on Crimped Portion (max.):

5 milliohms

Dielectric Withstanding Voltage: 500V AC Insulation Resistance (min.): 100 Megohms

MECHANICAL

Crimp Terminal Insertion Force (max.): 4.9N Crimp Terminal Retention to Housing (min.): 6.9N

Mating Force: 9.8N (2 Circuit) Unmating Force: 0.3N (2 Circuit) Durability (min.): 30 Cycles

PHYSICAL

Housing:

Receptacle — PBT Header — PA9T Contact: Copper Alloy Plating (Receptacle): Contact Area — Tin Underplating — Nickel

Plating (Header):

Contact Area — Tin Bismuth Nail Area — Tin over Nickel Operating Temperature: -40 to +105°C

Ordering Information

Series No.	Pitch (mm)	Component	Circuits	Rows	Color
<u>505431</u>	-	Female Receptacle Terminal	-	-	-
<u>505565</u>	1.25	Receptacle Housing	2 to 16	Single	Black
<u>505567</u>		Right-Angle Header			
<u>505568</u>		Vertical Header			
<u>505432</u>		Dual-Row Receptacle Housing	8 to 42	Dual	Black
<u>505433</u>		Dual-Row Straight Plug			
<u>505448</u>		Dual-Row Right-Angle Plug			